The Annual Quality Assurance Report (AQAR) of the IQAC

All NAAC accredited institutions will submit an annual self-reviewed progress report to NAAC, through its IQAC. The report is to detail the tangible results achieved in key areas, specifically identified by the institutional IQAC at the beginning of the academic year. The AQAR will detail the results of the perspective plan worked out by the IQAC. (*Note: The AQAR period would be the Academic Year. For example, July 1, 2016 to June 30, 2017*)

AQAR for the year (2016-17) 2016-2017 1. Details of the Institution MILLAT COLLEGE, DARBHANGA 1.1 Name of the Institution DARBHANGA 1.2 Address Line 1 Address Line 2 DARBHANGA DARBHANGA City/Town BIHAR State 846004 Pin Code pmcdbg@gmail.com Institution e-mail address 06272-222926 Contact Nos. DR. MD. RAHMATULLAH Name of the Head of the Institution: 06272-222926 Tel. No. with STD Code: +919431443438 Mobile: DR. S. M. RIZWANULLAH

Name of the IQAC Co-ordinator:

Mobile:	+919470730300
IQAC e-mail address:	f_rizwanullah@yahoo.co.in
 1.3 NAAC Track ID (For ex. MHCO OR 1.4 NAAC Executive Committee No. (For Example EC/32/A&A/143 da This EC no. is available in the rig of your institution's Accreditation 	& Date: tted 3-5-2004. ht corner- bottom
1.5 Website address: Web-link of the AQAR:	www.millatcollege.ac.in
web-mik of the AQAK.	

For ex. http://www.ladykeanecollege.edu.in/AQAR2012-13.doc

1.6 Accreditation Details

Sl. No.	Cycle	Grade	CGPA	Year of Accreditation	Validity Period
1	1 st Cycle	В	2.13	2014	5 Years
2	2 nd Cycle				
3	3 rd Cycle				
4	4 th Cycle				

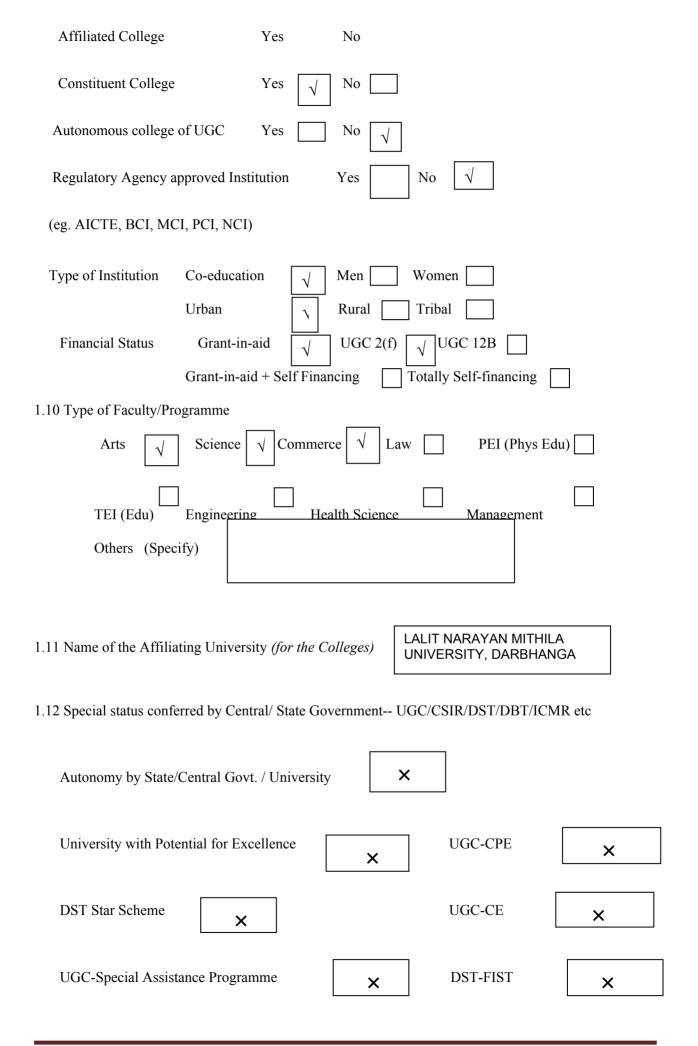
1.7 Date of Establishment of IQAC: DD/MM/YYYY

01/04/2010

1.8 Details of the previous year's AQAR submitted to NAAC after the latest Assessment and Accreditation by NAAC (*(for example AQAR 2010-11submitted to NAAC on 12-10-2011)*

1.9 Institutional Status

	N			
University	State C	Central	Deemed	Private



UGC-Innovative PG programmes	×	Any other (<i>Specify</i>)	×
UGC-COP Programmes	×		

2. IQAC Composition and Activities

2.1 No. of Teachers	05]
Revised Guidelines of IQAC and submission of A	02	Page 4

2.3 No. of students	01
2.4 No. of Management representatives	0
2.5 No. of Alumni	02
2. 6 No. of any other stakeholder and	0
community representatives	•
2.7 No. of Employers/ Industrialists	0
2.8 No. of other External Experts	1
2.9 Total No. of members	11
2.10 No. of IQAC meetings held	3
2.11 No. of meetings with various stakeholders:	No. 🗸 Faculty
Non-Teaching Staff Students	Alumni Others
2.12 Has IQAC received any funding from UGC du	uring the year? Yes No $$
If yes, mention the amount	
2.13 Seminars and Conferences (only quality related	d)
(i) No. of Seminars/Conferences/ Workshops/	Symposia organized by the IQAC
Total No. 2 International N	ational 6 State Institution Level 2
(ii) Themes	

2.14 Significant Activities and contributions made by IQAC

	The IQAC contributed valuable suggestion and active co-operation in	
	✤ Canteen improved	
	 Office run through Office Management Software 	
	Inner road facilitated by Solar Energy System Installation.	
Revised	 Have started New Sports Facilities / activities. 	age

2.15 Plan of Action by IQAC/Outcome

The plan of action chalked out by the IQAC in the beginning of the year towards quality enhancement and the outcome achieved by the end of the year *

Plan of Action	Achievements/Outcomes
 Canteen improvement 	Work done.
 Office run through Office Management Software 	Installed and running smoothly
 Inner road facilitated by Solar Energy System Installation. 	Installed.
 Have started New Sports Facilities / activities. 	Work in progress in this direction
 Digitization of Library with Inflibnet. 	Subscribed
 Routine green & clean campus audit. 	Regular Basis.
* Attach the Academic Calendar of the ye	ear as Annexure.
15 Whether the AQAR was placed in statutory	body Yes 🗸 No
Management Syndicate	Any other body
Provide the details of the action taken	1
	ncipal in its meeting went through the mely submission and further resolved to ons.

Criterion – I **1. Curricular Aspects**

1.1 Details about Academic Programmes

Level of the Programme	Number of existing Programmes	Number of programmes added during the year	Number of self-financing programmes	Number of value added / Career Oriented programmes
PhD	NA	NA	NA	NA
PG	NA	NA	NA	NA
UG	19	NIL	NA	NA
PG Diploma	NA	NA	NA	NA
Advanced Diploma	NA	NA	NA	NA
Diploma	NA	NA	NA	NA
Certificate	NA	NIL	NA	NA
Others	NA	NA	NA	NA
Total	19	0	0	0
Interdisciplinary	NA	NA	NA	NA
Innovative	NA	NA	NA	NA

1.2 (i) Flexibility of the Curriculum: CBCS/Core/Elective option / Open options (ii) Pattern of programmes:

Pattern		Number of programmes
Semester		
Trimester		
Annual	\checkmark	

1.3 Feedback from stakeholders* (On all aspects)	Alumni	Parents \checkmark Employers \checkmark Students \checkmark
Mode of feedback :	Online	$\begin{tabular}{ c c } \hline Manual & $$ $ $ $ $ $ $ $ $ $ $ $ $ $ $ $ $ $$

*Please provide an analysis of the feedback in the Annexure

1.4 Whether there is any revision/update of regulation or syllabi, if yes, mention their salient aspects.

The College follows the syllabus as devised by the affiliating University (LNMU, Darbhanga). No revision / updation took place in this year.

1.5 Any new Department/Centre introduced during the year. If yes, give details.

No

Criterion – II

2. Teaching, Learning and Evaluation

	Professors	Associate Professors	Asst. Professors	Total	
Page 7			mission of AOAR	C and sub	Revised Guidelines of IQA
1		16	3	19	
		16	3	19	Revised Guidelines of IQF

2.1 Total No. of permanent faculty

2.2 No. of permanent faculty with Ph.D.

2.3 No. of Faculty Positions	Asst.		Associa	ite	Profes	sors	Others	5	Total	
Recruited (R) and Vacant (V)	Profes	sors	Profess	ors						
during the year	R	V	R	V	R	V	R	V	R	V
	Nil	12	NIL	NIL	NIL	NIL	NIL	NIL	NIL	12

19

2.4 No. of Guest and Visiting faculty and Temporary faculty	NIL	NIL	NIL
	=		

2.5 Faculty participation in conferences and symposia:

No. of Faculty	International level	National level	State level
Attended	Nil	0	25
Presenterpapers			07
Resource Persons	Nil	Nil	Nil

2.6 Innovative processes adopted by the institution in Teaching and Learning:

Modular curriculum for Honours subject as proposed by IQAC were persisted with to ensure timely completion of syllabi. Mentor system stress upon and strictly implemented.

2.7 Total No. of actual teaching days during this academic year

180

2.8 Examination/ Evaluation Reforms initiated by the Institution (for example: Open Book Examination, Bar Coding, Double Valuation, Photocopy, Online Multiple Choice Questions)

We still maintained the traditional Annual written mode of examination. Nevertheless the half yearly and term examination are arranged on the college level to prepare the students for their annual University exams.

- 2.9 No. of faculty members involved in curriculum restructuring/revision/syllabus development as member of Board of Study/Faculty/Curriculum Development workshop
- 2.10 Average percentage of attendance of students

2.11 Course/Programme wise Distribution of pass percentage:

> Total no. of Title of the Division students Programme appeared **Distinction %** I % II % III % Pass % B.A.2016-17 No. Of Part 3rd 64 18 82 _ _ Students-381 No. Of Part 3rd B.Sc.2016-17 48 36 84 --

75% or more

	Students- 184					
B.Com.2016-	No. Of Part 3 rd	-	70	3	-	73
17	Students- 100					

2.12 How does IQAC Contribute/Monitor/Evaluate the Teaching & Learning processes:

- By framing the weekly class-routine
- By checking & supervising other amenities of teaching & Learning.
- By taking progress report from the department on regular basis.
- By advising for timely publication of results of all internal examinations.
- By analysing the results of the examinations.

2.13 Initiatives undertaken towards faculty development

Faculty / Staff Development Programmes	Number of faculty benefitted
Refresher courses	06
UGC – Faculty Improvement Programme	Nil
HRD programmes	Nil
Orientation programmes	0
Faculty exchange programme	Nil
Staff training conducted by the university	2
Staff training conducted by other institutions	0
Summer / Winter schools, Workshops, etc.	0
Others	Nil

2.14 Details of Administrative and Technical staff

Category	Number of Permanent Employees	Number of Vacant Positions	Number of permanent positions filled during the Year	Number of positions filled temporarily
Administrative Staff	36	12	-	7
Technical Staff	4	-	-	-

Criterion – III

3. Research, Consultancy and Extension

3.1 Initiatives of the IQAC in Sensitizing/Promoting Research Climate in the institution

Motivated individual teachers to undertake research projects under UGC sponsorship and also pursue independent research as well as guide other research scholars.

3.2 Details regarding major projects

	Completed	Ongoing	Sanctioned	Submitted
Number	NIL			
Outlay in Rs. Lakhs				

3.3 Details regarding minor projects

	Completed	Ongoing	Sanctioned	Submitted
Number				
Outlay in Rs. Lakhs				

3.4 Details on research publications

	International	National	Others
Peer Review Journals	2	9	
Non-Peer Review Journals		0	
e-Journals		NIL	
Conference proceedings		NIL	

3.5 Details on Impact factor of publications:

 Range
 Average
 h-index
 Nos. in SCOPUS

3.6 Research funds sanctioned and received from various funding agencies, industry and other organisations

Nature of the Project	Duration Year	Name of the funding Agency	Total grant sanctioned	Received
Major projects				
Minor Projects				
Interdisciplinary Projects				
Industry sponsored				
Projects sponsored by the University/ College				
Students research projects (other than compulsory by the University)				
Any other(Specify)				
Total				

1

3.7 No. of books published i) With ISBN No.

1 Chapte	rs in Edited Books
----------	--------------------

0

ii) Without ISBN No.

3.8 No. of University Departments receiving funds from

	UGC-SAP	CAS			9ST-FIST 9BT Sche		s		
3.9 For colleges	Autonomy INSPIRE] CPE] CE			BT Star		r)		
3.10 Revenue generated th	nrough consultancy	NA							
3.11 No. of conferences	Level	Internatio	onal	National	State	Univers	sity	College	
Organized by the	Number							6	
Institution	Sponsoring agencies	5						College	
3.12 No. of faculty served as experts, chairpersons or resource persons 3.13 No. of collaborations International National Any other 3.14 No. of linkages created during this year 3.15 Total budget for research for current year in lakhs : From Funding agency Total									
3.16 No. of patents receiv	ved this year	[Ту	pe of Pater				Number	
			Natio	onal		oplied anted			
			Inter	national	Ap	plied			
		ŀ	men	iuuonai		anted			
			Com	margialized	A	plied			

3.17 No. of research awards/ recognitions received by faculty and research fellows Of the institute in the year

Total	International	National	State	University	Dist	College
Nil						

Commercialised

Nil

Granted

3.18 No. of faculty from the Institution who are Ph. D. Guides and students registered under them

	6	
Γ	20	

3.19 No. of Ph.D. awarded by faculty from the Institution

3.20 No. of Research scholars receiving the Fello	wships (Newly enrolled + existing ones)
JRF 0 SRF	Project Fellows Any other
3.21 No. of students Participated in NSS events:	
	University level 170 State level 0
	National level Nil International level Nil
3.22 No. of students participated in NCC events:	
	University level 160 State level 0
	National level International level
3.23 No. of Awards won in NSS:	
	University level 2 State level
	National level International level
3.24 No. of Awards won in NCC:	
	University level State level
	National level International level
3.25 No. of Extension activities organized	
University forum College f	Forum 7
NCC NSS	03 Any other

3.26 Major Activities during the year in the sphere of extension activities and Institutional Social Responsibility

- The faculty members attended different conferences and workshops at the National Level.
- Several Seminars and awareness programme were also organised on topics like Environmental pollutions Aids Awareness etc.

Criterion – IV 4. Infrastructure and Learning Resources

4.1 Details of increase in infrastructure facilities:

Facilities	Existing	Newly created	Source of Fund	Total
Commune anno in S.a. Mtr	5244 74		1 [°] unu	
Campus area in Sq. Mtr.	5344.74			
Class rooms	20			
Laboratories	07			

Seminar Halls	01		
No. of important equipments purchased $(\geq 1-0 \text{ lakh})$ during the current year.			
Value of the equipment purchased during the year (Rs. in Lakhs)			
Others			

4.2 Computerization of administration and library

Computer	installed	in	the	administrative	wing	of	the
college.							

4.3 Library services:

	Existing		Newly	v added	Total	
	No.	Value	No.	Value	No.	Value
Text Books	19624		0		0	
Reference Books	0	0	0		0	
e-Books	0				0	
Journals	10		0		0	
e-Journals	0				0	
Digital Database	0				0	
CD & Video	0				0	
Others (specify)	0				0	

4.4 Technology up gradation (overall)

	Total Computers	Computer Labs	Internet	Browsing Centres	Computer Centres	Office	Depart- ments	Others
Existing	32	20	2		6		4	
Added								
Total								

4.5 Computer, Internet access, training to teachers and students and any other programme for technology upgradation (Networking, e-Governance etc.)

Free Wi-Fi with Internet Connection for both Student and Staff Members.

4.6 Amount spent on maintenance in lakhs:

- i) ICT
- ii) Campus Infrastructure and facilities
- iii) Equipments

	5
	50
Ĩ	10
	0

Total:	65

Criterion – V 5. Student Support and Progression

5.1 Contribution of IQAC in enhancing awareness about Student Support Services

- Grievance Redressal cell and Students Counseling cell provide students with career oriented informations.
- Various awareness programs are organized on the burning topics as well as on the achievements and lives of our National luminaries to raise the awareness levels among the students.

5.2 Efforts made by the institution for tracking the progression

Terminal examinations are held to check the progress level of the students and initiate further steps accordingly.

	UG	PG	Ph. D	Others	
Revised Guidelines of IQAC and submission of AQAR	3787	0	0	0	Page 14

5.3 (a) Total Number of students

(b) No. of students ou	itside the state	
(c) No. of internation	al students	
Men	No%186049	No % wor927 51
Last	Voor 2015 16	This Veer 2

Last Year-2015-16					This Y	/ear-20	16-17				
General	SC	ST	OBC	Physically Challenged	Total	General	SC	ST	OBC	Physically Challenged	Total
1347	0	0	1079		2426	3162	7	0	618		3787

Demand ratio 1:1 Dropout % 1.2%

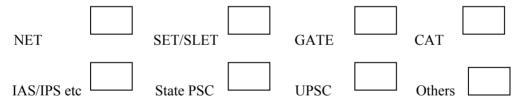
5.4 Details of student support mechanism for coaching for competitive examinations (If any)

Special classes arranged for Spoken English and Personality Development.	

No. of students beneficiaries

More then 100

5.5 No. of students qualified in these examinations



5.6 Details of student counselling and career guidance

Special sessions are arranged periodically by Career and Counseling Cell to Guide and Advise students about various Career opportunities available. The problems as reported by the students are addressed to.

No. of students benefitted

More than Twenty-Five

5.7 Details of campus placement

On campus	Off Campus

Number of Organizations Visited	Number of Students Participated	Number of Students Placed	Number of Students Placed

5.8 Details of gender sensitization programmes

Under the auspicious of 'Women Cell' set up at the behest of IQAC programmes relating to gender sensitization are organized to create awareness among learners. The cell keeps strict vigil on problem like sex discrimination and participation of girl students in all extra-curricular activities.

5.9 Students Activities

5.9.1 No. of students participated in Sports, Games and other events

	State/ University level	100	National level	0	International level	0
	No. of students participa	ted in cul	tural events			
	State/ University level		National level		International level	
5.9.2	No. of medals /awards w	on by stu	idents in Sports, C	Games and	l other events	
Sports :	State/ University level	1	National level	0	International level	0
Cultural	: State/ University level	0	National level	0	International level	0

5.10 Scholarships and Financial Support

	Number of students	Amount
Financial support from institution	The poor and meritorious students received support from college fund.	
Financial support from government	The State Govt. provides SC/ST/OBC and Minorities scholarships to such students	9649
Financial support from other sources		
Number of students who received		

	International/ National re	cogniti	ions		
5.11	Student organised / initiatives				
0.11	Student of gamsed / initiatives				
Fairs	: State/ University level	2	National level	International level	

International level

Exhibition: State/ University level National level

5.12 No. of social initiatives undertaken by the students

5.13 Major grievances of students (if any) redressed: _

Criterion – VI_

6. Governance, Leadership and Management

6.1 State the Vision and Mission of the institution

Our Vision

Millat College was established with a vision to produce a society of learned and aware individuals who can contribute to the overall development of the society by aquiring in-depth knowledge of various disciplines through higher education.

Our Mission

The mission of Millat College is to nurture individuals through fundamental education and extra-curricular activities that enables them to lead a productive and meaningful life.

6.2 Does the Institution has a management Information System

NO

6.3 Quality improvement strategies adopted by the institution for each of the following:

6.3.1 Curriculum Development

Revised Guide	

Our principal is the member of University body which undertakes the planning of curricula. The college as a constituent unit of The University is guided by them.

6.3.2 Teaching and Learning

The institution keeps strict vigil on the performance of faculty members in and outside the classroom. Regularity and punctuality are mandatory for both teachers and learners. Teachers provide notes, references and time to time tips to learners towards their preparation for examination.

6.3.5 Examination and Evaluation

- Special classes arranged for spoken English.
- Personality development classes also held to make students more job worthy.
- Awareness programme and seminars held periodically on various significant topics as well as on the lives and contributions of our national heroes.

6.3.4 Research and Development

Minor research project undertaken.

Faculties engaged in research projects on individual basis.

6.3.5 Library, ICT and physical infrastructure / instrumentation

- A number of trees planted in the campus.
- New equipment, furniture and books were purchased.
- Building renovated and white washed.
- No Computer and UPS's increased.

6.3.6 Human Resource Management

Different Cells like IQAC, Career and Counselling Cell, Student Grievances and Redress Cell and Staff Council Cell constituted under the Chairmanship of the Principal to decentralised the Human Resource Management the efficient running of the College.

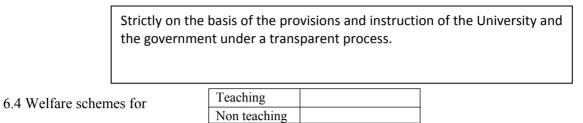
6.3.7 Faculty and Staff recruitment

Recruitment of faculties and staff are made at the University/Government Level and we as a constituent unit implement the decisions.

6.3.8 Industry Interaction / Collaboration

Revised Guideline

6.3.9 Admission of Students



Teaching	Group Insurance scheme
Non-teaching	Group insurance scheme,
Students	Financial support including scholarships, Stipends etc.

6.5 Total corpus fund generated					
6.6 Whether annual financial audit ha	as been done	Yes	Yes	No	

Students

6.7 Whether Academic and Administrative Audit (AAA) has been done?

Audit Type	Ex	ternal	Internal			
	Yes/No Agency		Yes/No	Authority		
Academic			Yes	IQAC		
Administrative						

Yes

Yes

6.8 Does the University/ Autonomous College declares results within 30 days?

For UG Programmes

No

For PG Programmes



6.9 What efforts are made by the University/ Autonomous College for Examination Reforms?

NA

6.10 What efforts are made by the University to promote autonomy in the affiliated/constituent colleges?

NA

6.11 Activities and support from the Alumni Association

College keeps a list of alumni available and periodically seeks their advice in matters related to academic and administrative improvement of the institution.

6.12 Activities and support from the Parent – Teacher Association

- 6.13 Development programmes for support staff
 - College and class PTA meetings were held and progress reports were placed before the PTA.
 - Maintenance works of student amenities was done by PTA.
 - ID cards were prepared and distributed to all students.

6.14 Initiatives taken by the institution to make the campus eco-friendly

• Trees were planted by NSS and nature club. Steps initied to make the campus secure from the garbage dumping by the surrounding mohallahs of the areas.

Criterion – VII_

7. Innovations and Best Practices

7.1 Innovations introduced during this academic year which have created a positive impact on the functioning of the institution. Give details.

Course details and syllabus were made available online through college website.

- Special classes of spoken English and Personality Development continuing successfully.
- Periodical quiz competition arranged for students to raise their awareness level.
- 7.2 Provide the Action Taken Report (ATR) based on the plan of action decided upon at the beginning of the year
 - A few students recruited by placement agencies and sum of the students were successful at BPSC and Nationalized Banks.
- 7.3 Give two Best Practices of the institution (please see the format in the NAAC Self-study Manuals)
 - Mentor System running successfully.
 - Internal Term examinations arranged for continuous monitoring of students' progress/

*Provide the details in annexure (annexure need to be numbered as i, ii,iii)

7.4 Contribution to environmental awareness / protection

Awareness programme and seminars organised by NSS and NCC regarding Environment and pollution, Drug abuse Gender Equality.

	7.5 Whether environmental audit was conducted?	Yes	No
--	--	-----	----

7.6 Any other relevant information the institution wishes to add. (for example SWOT Analysis)

Strength

- Pleasant and serene environment.
- Energy conservation due to sufficient light and ventilation.
- Always aiming for pollution free atmosphere.
- Sufficient greenery and temperate climate.
- Innovative modes of teaching (Group discussion, quiz, seminars, etc.) in addition to the traditional mode.

Weaknesses

- Inadequate number of women staff.
- Proficiency level is below average because of the majority of students coming from rural area.

Opportunities

- · Make the campus more green and eco-friendly by increasing the level of plantation.
- More efforts needed for issues related to sensitization of girl students.
- Saving energy by raising level of awareness and attitude development of students and employees.
- Training the students in Disaster Management.

Challenges

Increasing the strength of students from socially and economically weaker sections of society.
 To draft and consult more persons in the Alumni list for their valuable suggestions & financial support.

8. Plans of institution for next year

- Further develop the available playing ground to render it fit for organizing Out door Games.
- 2. To expand the facilities at the existing functioning canteen of the college.
- 3. To arrange an adequate infrastructure for the medical center.

Name:-Dr. S. M. Rizwanullah

Co Ordinator

Signature of the Coordinator, IQAC MILLAT COLLEGE DARBHANGA

Name Dr. Md. Rahmatullah

the (Signatur **6**0 erson, IQAC Principa

Revised Guidelines of IQAC and submission of AQAR

Page 23







राष्ट्रीय मूल्याकन एव प्रत्यायन परिषद विश्वविद्यालय अनुदान आयोग का स्वायत संस्थान NATIONAL ASSESSMENT AND ACCREDITATION COUNCIL

An Autonomous Institution of the University Grants Commission

Certificate of Accreditation

The Executive Committee of the National Assessment and Accreditation Council on the recommendation of the duly appointed Peer Jeam is pleased to declare the Millat College Darbhanga, affiliated to Balit Narayan Mithila University, Bihar as Accredited

with CSPA of 2.13 on four point scale

at B grade valid up to September 23, 2019

Date : September 24, 2014

Principa



narcina rector

